

Bioadsorption of Cu²⁺, Ni²⁺, Zn²⁺ and Pb²⁺ using an activated sludge process

Bioadsorción de Cu²⁺, Ní²⁺, Zn²⁺ y Pb²⁺ empleando un proceso de lodo activado

Ms. C. Jaime Dueñas-Moreno, jaimedm89@gmail.com, Ing. Jessica Pérez-Regalado Fuentes, Dr. Carlos Menéndez-Gutiérrez, Dra. Ileana Pereda-Reyes

Centro de Estudios de Ingeniería de Procesos (CIPRO), Facultad de Ingeniería Química, Universidad Tecnológica de La Habana José Antonio Echeverría Cujae. Cuba

Resumen

El contenido de metales pesados puede ser reducido de las aguas residuales empleando microorganismos a través de diferentes mecanismos, incluyendo la bioadsorción. La bioadsorción de metales pesados consiste en una captación pasiva, rápida y reversible de iones metálicos presentes en una solución acuosa mediante interacciones físicas y químicas sobre materiales biológicos viables o no viables. En el presente trabajo se utilizó un cultivo mixto de microorganismos procedentes de procesos de lodos activados para remover metales pesados de un residual sintético. Las soluciones de cobre, de níquel, de zinc y plomo se prepararon en el intervalo de concentración entre 5-30 mg/L. La intensidad de adsorción se determinó para dos tiempos de retención medio celular (edad del lodo). Los resultados demostraron que la isoterma de Freundlich ajustó bien (R²> 0,95), con una relativa fuerte bioadsorción de acuerdo con la intensidad del parámetro "n". La eliminación de cobre, níquel, zinc y plomo fue 74,60-77,68%; 75,40-40,26 %; 74,54-78,38 % y 25,0-31,6 %, para las edades de lodo de 5 y 10 días respectivamente, sin existir diferencias significativas.

Palabras clave: metales pesados, bioadsorción, Isoterma de Freundlich, Iodo activado

Abstract

Heavy metals contents can be reduced from wastewater using microorganisms through different mechanisms included under the general denomination of bioadsorption. Bioadsorption of heavy metals consists in a passive, fast and reversible catchment of the metal ions present in an aqueous solution by physic and chemical interactions on aviable or non-aviable biological materials. In the present paper, a mixed culture of microorganisms from an activated sludge process was used to reduce four different heavy metals contents from a synthetic solution. Copper, nickel, zinc and lead were prepared at a range of 5-30 mg/L. The bioadsorption intensity was determined at two values of mean cell retention time (sludge age). The results demonstrated that Freundlich's isotherm adjusted well ($R^2 > 0.95$), with a relatively strong bioadsorption due to intensity parameter "n". Copper, nickel, zinc and lead final contents were 74,60-77, 68%; 75,40-40,26%; 74,54-78, 38% and 25,0-31,6% for 5 and 10 days of sludge age respectively with non-significant differences.

Keywords: heavy metals, bioadsorption, Freundlich's isotherm, activated sludge.

Introduction

The increase concentration of heavy metals in wastewater is mainly due to industrial origin. Growing efforts have been done to diminish such metal concentrations using adequate technologies /1, 2/.

Are well known diverse processes to remove heavy metal from wastewater. The adsorption at different media like activated carbon, zeolite, and others compounds of inorganic origin are one of the most studied /3, 4, 5/.

Conventional methods to treat effluents containing Cu²⁺, Ni²⁺, Zn²⁺ and Pb²⁺ ions include traditional physical and physical-chemical treatment /6, 7, 8, 9/. They are costly as a consequence of its high reactive and energy requirements, toxic sludge generation and the secondary contamination that can be produced /10, 11, 12/. The use of methods for heavy metals removal has incomplete results and is inefficient at relatively low metal concentrations (1-100 mg/L) /13, 14/.

There are reports of the use of microorganisms or bioadsorbent (algae, fungi and bacteria) for removing heavy metals from wastewater /8, 15, 16, 17/.

Generally, the bioadsorption process can reduce the capital costs by 20 %, the operational costs by 36 %, and the total treatment costs by 28 % compared with conventional systems /18/.

The bioadsorption mechanism is complex and still not well understood. It depends on whether the organism is aviable or non-aviable, as well as the type and species of microorganisms /15/ demonstrated that metal ions in a solution are adsorbed on the biomass through Van der Waals interactions. The adsorption isotherms are normally used to study the adsorption processes. Freundlich's empirical isotherm is one of the most common model that can be applied /19/.

The present work is a study of the removal of four of the most common heavy metals present in wastewater using a mixed culture of microorganisms from an activated sludge process.

Materials and methods

Start up and reactor operation with the mixed culture of microorganisms from activated sludge

To obtain a proper amount of biomass, a batch, cylindrical, completely stirred aerobic reactor with 8 L of effective volume, was used. The Hydraulic Retention

Time (HRT) was 1 day with 5 and 10 days of sludge age. The biomass used as seed was collected from an activated sludge wastewater treatment plant located at Jibacoa beach near the Havana. The inoculum was adapted to the new conditions during three weeks until constant Volatile Suspended Solids (VSS) and Chemical Oxygen Demand (COD) concentrations were achieved. The reactor was fed daily with synthetic wastewater concentration using a similar composition as referred by/20/, as is shown in table 1.

Table 1
Composition of the synthetic wastewater

Compound	peptone	meat extract	urea	K₂HPO₄	NH₄CI
Concentration (mg/L)	640	440	120	34	6.8

The synthetic wastewater had a COD value of 1 200 \pm 14 mg/L. The pH was 7, 0 \pm 0, 5. Addition of 0, 5 M NaOH and 0,2 M H₂SO₄ was necessary. The reactor was maintained at room temperature (30 \pm 2°C).

Analytical tests were performed based on APHA, AWWA, WPCF Standard Methods for Water and Wastewater Analyses /21/.

Bioadsorption tests

Stock solutions containing Cu²⁺, Ni²⁺, Zn²⁺, and Pb²⁺ ions were prepared dissolving copper, nickel, zinc and lead using CuSO₄·5H₂O, NiSO₄·6H₂O, ZnSO₄·7H₂O and Pb(NO₃)₂ respectively in distilled water.

Kinetics study

Tests were conducted to determine the contact time to reach equilibrium conditions, adding the respective metal salt solution to 25 mL of activated sludge (mixed liquor). Metal concentration in the mixed liquor was 5 mg/L and pH 7.0 ± 0.5 . It was agitated in an IKA-WERKE shaker at 150 rpm, 30 ± 2 °C, at time intervals of: 5, 10, 15, 20, 30, 40, 60 minutes at room temperature. Each heavy metal and sludge age was tested with 21 samples. Whatman No. 42 filters were used to separate the suspended biomass.

Information on the interaction between bloadsorbent and heavy metals (Ho et al. 1996) can be obtained from kinetics models. In that sense the pseudo-first order

kinetics model or Lagergren's model /22/ and the pseudo-second order model, can be tested /23, 24, 25/.

The pseudo-first order model can be represented through equation 1.

$$\frac{dq}{dt} = k_1(q_e - q_t) \tag{1}$$

where

 q_e and q_t : (mg metal ion/g bioadsorbent): are the metal adsorbed at time t and equilibrium, respectively, k_1 (min⁻¹): is the pseudo-first order reaction rate equilibrium constant.

The pseudo-second order model is shown in equation 2:

$$\frac{dq}{dt} = k_2 (q_e - q_t)^2 \tag{2}$$

where

k₂ (g/(mg min): is the pseudo-second order reaction rate equilibrium constant

The model parameters were calculated by non-linear regression using Statgraphics Centurion V15 program.

To determine the best model adjustment to the kinetic data, two statistics methods for error analysis were used: correlation coefficient (R²) and residual root mean square error (RMSE). Higher values of R² and smaller values of RMSE indicate a better fit of the model /24/.

Isotherm experiments

Biomass specific bioadsorption capacity was estimated adding metal salt ion solutions in a range interval concentration from 5 to 30 mg/L to 25 mL of sludge from the activated sludge process.

The specific metal ion adsorbed q (mg metal ion/g bioadsorbent) in each case was calculated according to equation 3.

$$q = \frac{(C_0 - C_e) * V}{m} \tag{3}$$

where

q (mg metal ion/g bioadsorbent): amount of heavy metal ion adsorbed, C_o and C_e (mg/L): are the initial and the equilibrium metal ion concentrations respectively;

V (L) is the suspension volume and m (g) is the mass of biomass used as bioadsorbent, measured as volatile suspended solids (VSS).

All experiments were carried out by triplicates.

Removal efficiency

Removal efficiency (% Removal) was calculated according to equation 4.

$$\% Removal = \frac{(C_0 - C_e)}{C_0} \times 100 \tag{4}$$

where

Co and Ce (mg/L): are the initial and the equilibrium metal ion concentrations respectively

Freundlich's Isotherm

In order to determine the bioadsorption isotherm, the experiments were carried out as explained before with the same metal ions concentrations range.

The data obtained was adjusted to Freundlich's isotherm model /19/ for both sludge ages, according to equation 5,

$$q_{ads} = k_f C_e^{\frac{1}{n}} \tag{5}$$

where

q_{ads}: Specific bioadsorption capacity (mg metal ion/g bioadsorbent); C_e (mg/L): equilibrium concentration of metal ions in the solution; kf (L/mg): Freundlich constant related to the bioadsorption capacity and n: Freundlich constant related to the bioadsorption intensity.

The Isotherm's Freundlich parameters were calculated by non-linear regression.

Results and discussion

Seed characterization

The seed characteristics are shown in table 2. As it can be seen, the VSS represents the 84% of the Total Suspended Solid (TSS), denoting the excellent sludge quality used as inoculum /27/.

Table 2
Seed characterization

Parameters	Composition (mg/L)
Total Solids (TS)	4 304 ± 48
Total Volatile Solids (TVS)	3 536 ± 16
Total Fixed Solids (TFS)	808 ± 31
Total Suspended Solids (TSS)	4 053 ± 50
Dissolved Fixed Solids (DFS)	639 ± 33
Volatile Suspended Solids	3 410 ± 17
(VSS)	

The reactors were considered in steady state conditions when the effluent concentrations in terms of VSS and COD were constant and all tests were carried out. The values of these parameters at steady-state conditions were VSS (mg/L): $1\,100\pm142$ and $1\,700\pm128$; COD (mg/L): 160 ± 19 and 250 ± 20 for both sludge ages respectively.

Kinetic study

Kinetic study is a very important test in a bioadsorption process, because it describes the rate of bioadsorption. Therefore, the effects of contact time of copper, nickel, zinc and lead solutions onto activated sludge is shown in Figure 1 (a and b) at two values of sludge age (5 and 10 days) at the initial metal concentration of 5 mg/L and 30 \pm 2 °C at 150 rpm with a contact time from 5 to 60 minutes.

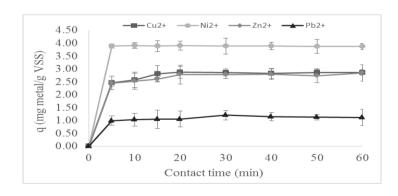


Figure 1 (a). Effect of contact time on bioadsorption of Cu2+, Ni2+, Zn2+ and Pb2+ onto activated sludge with 5 days of sludge age

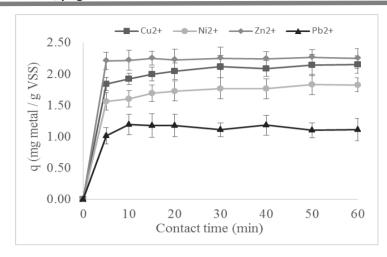


Figure 1 (b). Effect of contact time on bioadsorption of Cu²⁺, Ni²⁺, Zn²⁺ and Pb²⁺ onto activated sludge with 10 days of sludge age

According to figure 1, the bioadsorption capacity increases with the increase of the contact time. Initially, all active sites on the bioadsorbent surface are supposed not occupied and the metal solution concentration is high. After that, the surface active sites are increasingly occupied with the time until attaining an equilibrium between the solid and liquid phase. According to this, a contact time of 15 minutes was selected.

In comparison with other kinetic studies using biological adsorbent reported in table 3, this contact time is lower and may be indicating that the bioadsorption mechanism was superficial /28/.

Table 3 Summary of equilibrium time from diverse literature

Summary of equinorium time from diverse interactive						
Bioadsorbent	Metal ions	Metal concentration (mg/L)	Bioadsorbent concentration or mass	Equilibrium time (min)	References	
Marula seed husk (Sclerocary abirrea)	Pb ²⁺ and Cu ²⁺	5	800 mg	20 and 180	[12]	
Sophora japónica podspowder	Ni ²⁺ , Zn ²⁺ and Pb ²⁺	5	5000 mg/L	120	[29]	
Saccharomyces Cerevisiae	Cu ²⁺ , Zn ²⁺ and Pb ²⁺	10	1000 mg/L	30	[28]	
Otostegia persica	Pb ²⁺	5	1060 mg/L	40	[30]	
Natural lignocellulosic agro-industrial	Zn²+	3000	5000 mg	180	[26]	
Extracellular polymeric substances extracted From aerobic granular sludge	Pb ²⁺ and Zn ²⁺	10 and 100	2000 mg	360	[31]	
Tree sawdust. eggshell and sugarcane bagasse (SB)	Cu ²⁺ , Pb ²⁺ and Zn ²⁺	10	100 mg/L	90	[32]	
Activated Sludge (5 and 10 days the sludge ages)	Cu ²⁺ , Ni ^{2+,} Zn ²⁺ and Pb ²⁺	5	1100 and 1700 mg/L	15	This study	

Bioadsorption kinetics of cooper, nickel, zinc and lead solutions ions were analysed with two different adsorption models (pseudo-first and pseudo-second order). Pseudo first and second order models were adjusted to the results as graphically are shown in figure 2 (a, b). The model parameters were calculated using non-linear regression.

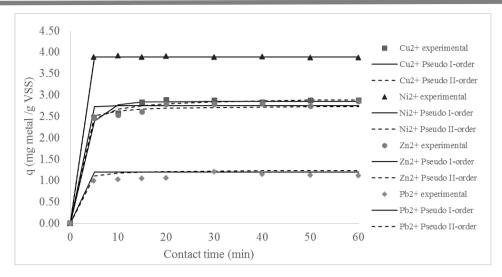


Figure 2 (a). Pseudo-first and pseudo-second order kinetic models adjusted to bioadsorption kinetics for 5 days of sludge age.

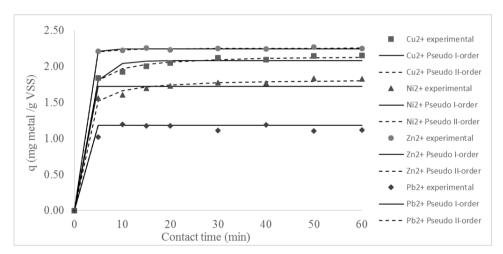


Figure 2 (b). Pseudo-first and pseudo-second order kinetic models adjusted to bioadsorption kinetics for 10 days of sludge age.

In table 4, the correlation parameter values for both models (pseudo-first order and pseudo-second order) is shown for each method used to evaluate the metals. According to the results, a good adjustment was obtained for all cases with similar values of R² and RMSE. As a consequence, both models can be used to predict the kinetics of the bioadsorption process. When considering the short time obtained to reach the equilibrium, it can be assumed that physical bioadsorption occurred. This result is similar to the one obtained /22, 33, 34/.

Table 4
Kinetic model parameter for 5 and 10 days of sludge age

Kinetic	Parameters	Cu ²⁺ Ni ²⁺ Zn ²⁺			1 ²⁺	Pb ²⁺			
model		Sludge age							
		5	10	5	10	5	10	5	10
Pseudo I-	q _e (mg/g)	2,846	2,080	3,891	1,185	2,752	2,080	1,202	1,228
order	K ₁ (min ⁻¹)	0,368	0,406	0,378	12,089	0,980	0,406	6,451	4,358
	R ²	0,996	0,999	0,996	0,969	0,995	0,990	0,990	0,988
	RMSE	0,048	0,001	0,056	0,087	0,061	0,080	0,023	0,032
Pseudo	q _e (mg/g)	2,937	2,164	3,891	1,185	2,752	2,164	1,247	1,302
II-order	K ₂	0,344	0,469	0,308	31,721	0,780	0,469	1,327	0,779
	(g /(mg								
	min))								
	R ²	0,998	1,000	0,998	0,977	0,997	0,991	0,997	0,989
	RMSE	0,024	0,001	0,028	0,0016	0,017	0,006	0,011	0,003

Removal percentage of Cu²⁺, Ni²⁺, Zn²⁺ and Pb²⁺

The percentage of metal ions removed once the equilibrium condition was reached, is shown in table 5, for 5 and 10 days of sludge age. The higher removal percentage were obtained for Cu^2+ , Ni^2+ , Zn^2+ at 5 days of activated sludge; and Cu^2+ and Zn^2+ at 10 days of activated sludge. In all experiments, Pb^2+ was more resistant to bioadsorption.

Table 5
Metal ions removal at equilibrium condition

	Sludge age: 5 d	Sludge age: 10 d		
	and	and		
	VSS: 1100 ± 142 mg/L	VSS: 1700 ± 120 mg/L		
Metal	% Removal	% Removal		
Cu ²⁺	74,60	77,68		
Ni ²⁺	75,4	40,26		
Zn ²⁺	74,54	78,38		
Pb ²⁺	25,0	31,6		

Similar result was obtained by /35/ and /36/. However, in these papers, the removal percentages of lead solution ion were higher. Considering that

bioadsorption is influenced by different parameters like: surface properties and affinity of bioadsorbent for different heavy metal ions /37/, different orders can be obtained in different bioadsorption studies. In table 6, is shows the removal percentages obtained by other authors in similar cases. Nearly all removal percentage are lower than removal percentage obtained in this paper. In general, no significant difference in the removal percentage was found for 5 and 10 days of sludge age.

Table 6
Summary of removal percentage obtained by other authors

Bioadsorbent	Metal ions	Removal Percentage (%)	References
Mesoporous silica on multi-walled carbon nanotubes	Cu ²⁺ , Ni ²⁺ , Zn ²⁺ and Pb ²⁺	45,0, 20,0, 25,0 and 75,0	[35]
Pleurotus ostreatus	Cu ²⁺	56,56	[36]
Liquid laboratory chemical waste by Pleurotus ostreatus	Cu ²⁺ , Zn ²⁺ and Pb ²⁺	14,7, 12,24 and 20,4	[37]
Nostoc muscorum	Cu ²⁺ and Zn ²⁺	96,42 and 74,43	[39]

Isotherm of bioadsorption

Figure 3 (a, b) shows the experimental bioadsorption results and the corresponding Freundlich's isotherm for the data in the range of metal ions concentration from 5 to 30 mg/L. The isotherm is a type II shaped. It may indicate a physic multilayer bioadsorption. This suggests that bioadsorption of Cu²+, Ni²+, Zn²+ and Pb²+ was more likely a heterogeneous surfaced adsorption, instead of a monolayer sorption /14/.

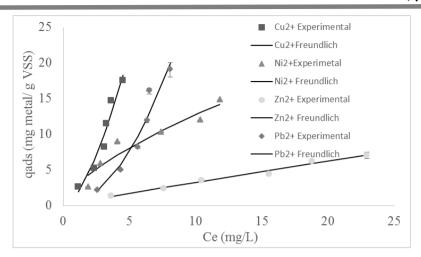


Figure 3 (a). Bioadsorption isotherm and Freundlich bioadsorption Model adjustment to 5 days of sludge age.

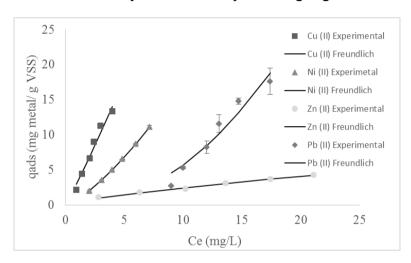


Figure 3 (b). Bioadsorption isotherm and Freundlich bioadsorption model adjustment to 10 days of sludge age

The parameters of the Freundlich model, adjusted by a none linear regression, are shown in table 7. The bioadsorption intensity, "n" values where between 0 and 10, suggesting relatively strong bioadsorption /15/ of these ions onto the surface of the activated sludge for each sludge ages. According to the magnitudes of n value, the bioadsorption intensity orders were: $Ni^2 + > Zn^2 + > Cu^2 + > Pb^2 +$ and $Zn^2 + > Cu^2 + > Ni^2 + > Pb^2 +$ for 5 and 10 sludge age respectively.

Table 7 Parameters of the Freundlich's model for each heavy metal and sludge age condition

Metals	Sludge age 5 days	Sludge age 10 days		
	K _f = 1,59 L/g	K _f = 3,18 L/g		
Cu ²⁺	n = 0,62	n = 0,93		
	$R^2 = 0.979$	$R^2 = 0,999$		
	$K_f = 2,83 \text{ L/g}$	$K_f = 0.76 \text{ L/g}$		
Ni ²⁺	n = 1,52	n = 0,73		
	$R^2 = 0.983$	$R^2 = 0,989$		
Zn ²⁺	$K_f = 1,37 \text{ L/g}$	$K_f = 1,44 \text{ L/g}$		
	n = 1,06	n = 1,34		
	$R^2 = 0,999$	$R^2 = 0,992$		
Pb ²⁺	$K_f = 0,50 \text{ L/g}$	$K_f = 0,40 \text{ L/g}$		
	n = 0,50	n = 0,46		
	$R^2 = 0.956$	$R^2 = 0.951$		

An ANOVA analysis of the obtained results shows that the age of sludge had not significant effect with 95% of confidence level (P-value > 0.05) (Table 8).

> Table 8 Analysis of variance for the intensity of bioadsorption

Fountain	Sum of Squares	DF	Mean Square medium	F-ratio	P-value
Main Effects					
A: Age	0,007 81	1	0,007 812	0,06	0,822 0
B: Metal	0,667 53	3	0,222 513	1,71	0,334 3
Waste	0,389 23	3	0,129 746		
TOTAL (Corrected)	1,064 59	7			

All F-ratios are based on the mean square residual error

Conclusions

- 1. The sludge obtained from the activated sludge process at 5 and 10 days of sludge age demonstrated be a good bioadsorbent for Cu²⁺, Ni²⁺, Zn²⁺ removal at a concentration interval of the studied metal ion solution. The time to attain the adsorption equilibrium conditions was considered 15 minutes in all cases. This short time obtained to reach the equilibrium suggests that physical bioadsorption occurred.
- 2. Both models, pseudo-first order and pseudo-second order can be used to predict the kinetics of the bioadsorption process. The higher removal were obtained for Cu²⁺, Ni²⁺, Zn²⁺ at 5 days of activated sludge; and Cu²⁺ and Zn²⁺ at 10 days of activated sludge. In all experiments, Pb²⁺ was more resistant to bioadsorption. The bioadsorption intensity orders were: Ni²⁺ > Zn²⁺ > Cu²⁺ > Pb²⁺ and Zn²⁺ > Cu²⁺ > Ni²⁺ > Pb²⁺ for 5 and 10 sludge age respectively; the age of sludge had not significant influence onto biosorption intensity.

Bibliography

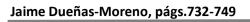
- ARECO, María; HANELA, Sergio; DURAN, Jorge; DOS SANTOS, María. "Biosorption of Cu (II), Zn (II), Cd (II) and Pb (II) by dead biomasses of green alga Ulva lactuca and the development of a sustainable matrix for adsorption implementation". *Journal of Hazardous Materials*. 2012, vol 213, p.123-132.
- FU, Rongbing; YANG, Yingpin; XU, Zhen; ZHANG, Xian; GUO, Xiaopin; BI, Dongsu. "The removal of chromium (VI) and lead (II) from groundwater using sepiolite-supported nanoscale zero-valent iron (S-NZVI)". Chemosphere. 2015, vol 138, p. 726-734.
- BLANCO, F. Alien; ORTEGA, H. Luis Ibraín; DUEÑAS, M. Jaime; BATISTA, G. Rolando; SERAFÍN, P. Ricardo; AUTIÉ, P. Miguel Armando. "Remoción de plomo (II) en vidrio volcánico y propuesta de adsorbedor por etapas". Revista Internacional de Contaminación Ambiental. 2014, vol 30 N° 2, p. 167-175.

- 4. NGUYEN, Thuy Chung; LOGANATHAN, Paripurnanda; NGUYEN, Tien Vinh; VIGNESWARAN, Saravanamuthu; KANDASAMY Jaya; NAIDU, R. "Simultaneous adsorption of Cd, Cr, Cu, Pb, and Zn by an iron-coated Australian zeolite in batch and fixed-bed column studies". Chemical Engineering Journal. 2015, vol 270, p. 393-404.
- 5. FEDOROČKOVÁ, Alena; SUČIK, Gabriel; RASCHMAN, Pavel. "Activated Zeolite and Magnesite as Potential Reactive Materials for Passive Acidic Groundwater Treatment Technology". Solid State Phenomena. 2016, vol 244, p. 221-227.
- 6. LIANG, Xuefeng; XU, Yingming; WANG, Lin; SUN, Yuebing; LIN, Dasong; SUN, Yang; QIN, Xu; WAN, Quian. "Sorption of Pb2+ on mercapto functionalized sepiolite". Chemosphere. 2013, vol 90, p. 548-555.
- 7. TABARAKI, Reza; NATEGHI, Ashraf; AHMADY-ASBCHIN Salman. "Biosorption of lead (II) ions on Sargassum ilicifolium: Application of response surface methodology". International Biodeterioration & Biodegradation. 2014, vol 93, p.145-152.
- 8. TONETTI, Cinzia; ALUIGI, Annalisa; SELMIN, Francesca; CILURZO, Francesco; MAZZUCHETTI, Giorgio. "Removal of Cu (II) ions from water using thermally-treated horn-hoof powder as biosorbent". Desalination and Water Treatment. 2014, vol 55, N° 4, p. 1-11.
- 9. MARKOU, Giorgos; MITROGIANNIS, Dimitris; ÇELEKLI, Abuzer; BOZKURT, Hüseyin; GEORGAKAKIS, Dimitris; CHRYSIKOPOULOS Constantinos. "Biosorption of Cu²⁺ and Ni²⁺ by Arthrospira platensis with different biochemical compositions". Chemical Engineering Journal. 2015, vol 259, p. 806-813.
- 10. ALI, Imran. "The quest for active carbon adsorbent substitutes: inexpensive adsorbents for toxic metal ions removal from wastewater". Separation & Purification Reviews. 2010, vol 39, N° 3-4, p. 95-171.
- 11. BILAL, Muhammad; SHAH, Jehanzeb, Ali; ASHFAQ, Tayyab; GARDAZI, Syed Mubashar Hussain; TAHIR, Adnan Ahmad; PERVEZ, Arshid; HAROON, Hajira; Mahmood, Qaisar. "Waste biomass adsorbents for copper removal from industrial wastewater—A review". Journal of Hazardous Materials. 2013, vol 263, p. 322-333.

- 12.MOYO, Mambo; GUYO, Upenyu; MAWENYIYO, Grace; ZINYAMA, Ngceboyakwethu; NYAMUNDA Benias. "Marula seed husk (Sclerocarya birrea) biomass as a low cost biosorbent for removal of Pb (II) and Cu (II) from aqueous solution". *Journal of Industrial and Engineering Chemistry*. 2014, vol 27, p. 126-132.
- 13. BAJPAI, AK; RAI; Leena. "Removal of chromium ions from aqueous solution by biosorption on to ternary biopolymeric microspheres". *Indian Journal of Chemical Technology*. 2010, vol 17, p. 17-27.
- 14. CAO, Yan-ru; LIU, Zhuan; CHENG, Guang-lei; JING Xiao-bing; XU Heng. "Exploring single and multi-metal biosorption by immobilized spent Tricholoma lobayense using multi-step response surface methodology". *Chemical Engineering Journal.* 2010, vol 164, N° 1, p. 183-195.
- 15. AKBARI, Masoumeh; HALLAJISANI, Ahmad; KESHTKAR, Ali Reza; SHAHBEIG, Hossein; GHORBANIAN, Sohrab Ali. "Equilibrium and kinetic study and modeling of Cu(II) and Co(II) synergistic biosorption from Cu(II)-Co(II) single and binary mixtures on brown algae C. indica". *Journal of Environmental Chemical Engineering*. 2015, vol 3, N° 1, p. 140–149.
- 16. CHENG, Huaigang; SONG, Huiping. "Investigation of bio-removing metal ions from wastewater—a viewpoint of micro forces". *Desalination and Water Treatment*. 2015, vol 56, N° 8, p. 2118-2130.
- 17. AHMED, Md Juned K; AHMARUZZAMAN, M. "A review on potential usage of industrial waste materials for binding heavy metal ions from aqueous solutions". *Journal of Water Process Engineering*. 2016, vol 10, p. 39-47.
- 18. HASAN, Syed Hadi; SRIVASTAVA, Preeti. "Batch and continuous biosorption of Cu²⁺ by immobilized biomass of Arthrobacter sp". *Journal of Environmental Management*. 2009, vol 90, N°11, p. 3313–3321.
- 19. FREUNDLICH, H. "Over the adsorption in solution". *J. Phys. Chem.* 1906, vol 57, p. 385–407.
- 20. OLIVEIRA, Catarina; ORDAZ, Alberto; FERREIRA, Eugénio; ALVES, Madalena; THALASSO, Frédéric. "In situ pulse respirometric methods for the stimation of kinetic and stoichiometric parameters in aerobic microbial communities". *Biochemical Engineering Journal*. 2011, vol 58-59, p. 12-19.
- 21.APHA, A., WEF. Standard Methods for Examination of Water and Wastewater, 21st edn. American Public Health Association/American

- Water Works Association/Water Environment Federation, Washington DC, USA 2005.
- 22. LAGERGREN, S. "About the theory of so-called adsorption of soluble substances". Kungliga Svenska eteskapsakademiens Handlingar. 1898, vol 24, p. 1–39.
- 23. HO, Yuh-Shan. "Review of second-order models for adsorption systems". Journal of Hazardous Materials. 2006, vol 136, N° 3, p. 681-689.
- 24. HO, Y.S., WASE, D.AJ; FORSTER C.F. "Kinetic studies of competitive heavy metal adsorption by sphagnum moss peat". Environmental Technology. 1996, vol 17, N° 1,p. 71-77.
- 25. HO, Y.S; MCKAy G. "Pseudo-second-order model for sorption processes". Process Biochemestry. 1999, vol 34, N° 5, p. 451–465.
- 26. ABDOLALI, A; NGO, H.H; GUO, W.S; LEE, D.J; TUNG, K.L; WANG X.C. "Development and evaluation of a new multi-metal binding biosorbent". Bioresource Technology. 2014, vol 160, p. 98-160.
- 27. AHN, Dae-Hee; CHANG, Won-Seok; YOON, Tai-II. "Dyestuff wastewater treatment using chemical oxidation, physical adsorption and fixed bed biofilm process". Process biochemistry. 1999, vol 34, N° 5, p. 429-439.
- 28. FARHAN, Salah; KHADOM, Anees. "Biosorption of heavy metals from aqueous solutions by Saccharomyces Cerevisiae". International Journal of Industrial Chemestry. 2015, vol 6, N° 2, p. 119–130.
- 29. AMER, Mohammad; AHMAD, Rafat; AWWAD, Akl. "Biosorption of Cu (II), Ni (II), Zn (II) and Pb (II) ions from aqueous solution by Sophora japonica pods powder". International Journal of Industrial Chemistry. 2015, vol 6, N° 1, p. 67-75.
- 30. ALAVI, S.A; ZILOUEI, H; ASADINEZHAD, A. "Otostegia persica biomass as a new biosorbent for the removal of lead from aqueous solutions". I International Journal of Environmental Science and Technology. 2015, vol 12, N° 2, p. 489–498.
- 31. LIU, Wen; ZHANG, Jiangshui; JIN, Yinjia; ZHAO, Xiao; Cai, Zhengqing. "Adsorption of Pb (II), Cd (II) and Zn (II) by extracellular polymeric substances extracted from aerobic granular sludge: Efficiency of protein". Journal of Environmental Chemical Engineering. 2015, vol 3, N° 2, p. 1223-1232.

- 32. PUTRA, Wiwid Pranata; KAMARI, Azlan; YUSOFF, Siti Najiah Mohd; ISHAK, Che Fauziah; MOHAMED, Azmi; HASHIM, Norhayati; ISA, Illyas Md "Biosorption of Cu (II), Pb (II) and Zn (II) ions from aqueous solutions using selected waste materials: Adsorption and characterisation studies". *Journal of Encapsulation and Adsorption Sciences*. 2014, vol 4, p. 25-35
- 33. GUTIÉRREZ, Segura E; SOLACHE, Ríos, M; COLÍN, Cruz A; FALL C. "Adsorption of cadmium by Na and Fe modified zeolitic tuffs and carbonaceous material from pyrolyzed sewage sludge". *Journal of environmental management*. 2012, vol 97, p. 6-13.
- 34. SHANKARA; NAIK, Maya; SIVAPULLAIAH, P.V. "Studies on Use of Sand-Bentonite and Sand-Fly Ash Mixtures as Prospective Liner Materials to Retain Iron and Copper in Aqueous Solutions." *Environmental Management and Sustainable Development*. 2012, vol 1, N° 2, p. 51-162.
- 35. YANG, Weijie; DING, Ping; ZHOU, Lei; YU, Jingang; CHEN, Xiaoqing; JIAO, Feipeng. "Preparation of diamine modified mesoporous silica on multi-walled carbon nanotubes for the adsorption of heavy metals in aqueous solution". *Applied Surface Science*. 2013, vol 282, p. 38-45.
- 36.RAFIQ, Sohail; ALI, Majid, K.M; SAKARI, Mahyar; SULAIMAN, Jumat YASIR, Suhaimi. M. "Biosorption of Toxic Heavy Metals by Unmodified Marine Red Alga (Kappaphycus alvarezii): Kinetics and Isotherm Studies". *International Journal of Environment and Bioenergy.* 2013, vol 7, N° 2, p. 91-107.
- 37. BULGARIU, Dumitru; BULGARIU, Laura. "Equilibrium and kinetics studies of heavy metal ions biosorption on green algae waste biomass". *Bioresource Technology*. 2012, vol 103, N° 1, p. 489–493.
- 38. ARBANAH, Muhammad; NAJWA, Miradatul; HALIM, Ku. "Biosorption of Cr (III), Fe (II), Cu (II), Zn (II) ions from liquid laboratory chemical waste by Pleurotus ostreatus". *International Journal of Biotechnology for Wellness Industries*. 2012, vol 1, N° 3, p. 152-160.



Resume

Abstract